

## Initial Perturbations in Ensemble Prediction

Martin Ehrendorfer Institut für Meteorologie und Geophysik Universität Innsbruck

Presentation at

First Workshop of TIGGE (THORPEX Interactive Grand Global Ensemble)

1-4 March 2005 ECMWF, Reading, UK 1 March 2005

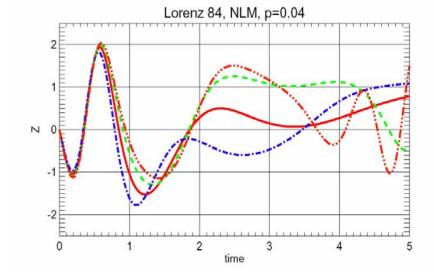


**Predictability:** error growth

**Ensemble Prediction:** rationale

**Initial Perturbations: Methods** 

**Overview of Methods Used** 



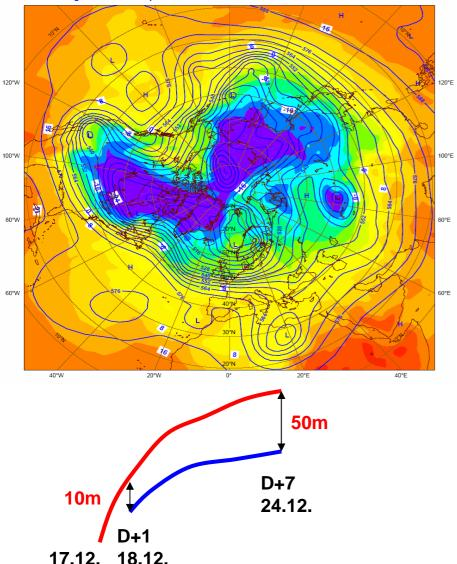
## Discussion and Recommendations do perturbation properties matter?

Conclusion

### D+7 and D+6 ECMWF forecast for 20041224/12



Friday 17 December 2004 12UTC ECMWF Forecast t+168 VT: Friday 24 December 2004 12UTC 500 hPa Height / 850 hPa Temperature

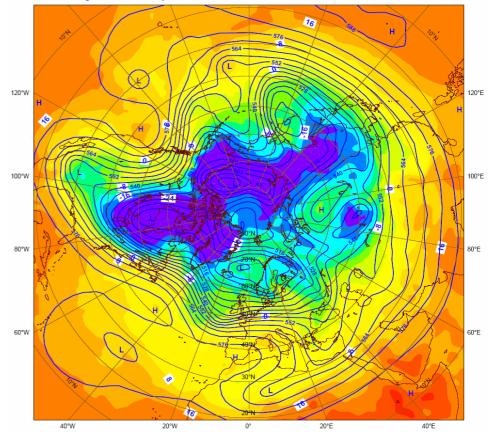


144 h

#### 1-day forecast error nonzero

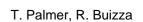
#### NWP model depends sensitively on I.C.

Saturday 18 December 2004 12UTC ECMWF Forecast t+144 VT: Friday 24 December 2004 12UTC 500 hPa Height / 850 hPa Temperature



## **Early Predictability Work**

- Thompson (1957)
- Lorenz (1963)
- Lorenz (1965) SVs
- Charney et al. (1966)
- Epstein (1969)
- Leith (1974)
- ECMWF
- NMC/NCEP
  - Liouville equation
  - Stochastic-dynamic equations
  - Monte Carlo approach









**nonlinearity** of dynamics

and

instability with respect to small perturbations

 $\rightarrow$ 

sensitive dependence on present condition

chaos

irregularity and nonperiodicity

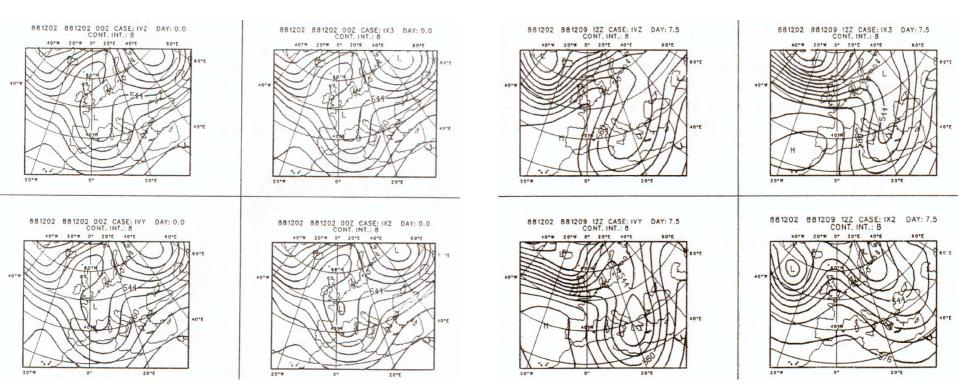
unpredictability and error growth

## **ECMWF Seminar 1989**



t=0

t = 7.5 d



#### perturbations generated from short-term forecast error

strong sensitivity to initial condition (19881202/00)

Palmer et al. 1990

"Predictability in the Medium Range and Beyond"

## **NMC LAF Method**



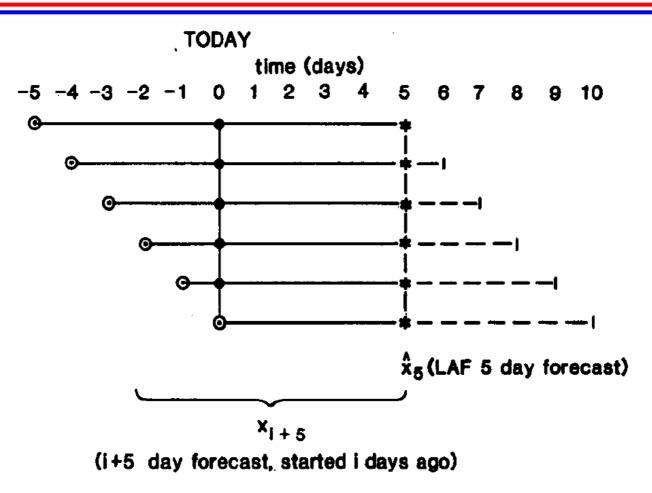


FIG. 1. Schematic description of the LAF method.

# forecasts verifying at the same time with lagged initial times

Dalcher et al. 1988, MWR



#### 8. CONCLUSIONS

With projected upgrades in computer power, it will become technologically feasible to run Monte Carlo forecasts operationally in a few years. With estimates of optimal mode growth, it appears that a strategy for choosing the initial pertubations can be formulated. Finally, development of a probabilistic analysis of forecast flow fields will allow a synthesis of the ensemble forecasts to be given to the user. It can therefore be anticipated that there will be a significant change in the perception of the medium range forecast as a purely deterministic prediction. As a result it is hoped that the perceived skill of the medium range forecast will improve significantly.

156

eigenmode of L+L\* ... SV

Palmer et al. 1990

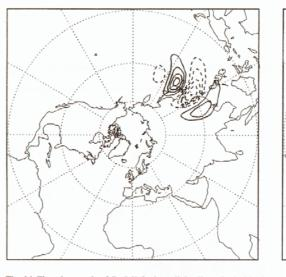


Fig. 14 First eigenmode of (L+L\*) for baroclinic climatological basic state.



# Ensemble Forecasting at NMC: The Generation of Perturbations

Zoltan Toth\*'\* and Eugenia Kalnay\*

## breeding

#### Abstract

On 7 December 1992, The National Meteorological Center (NMC) started operational ensemble forecasting. The ensemble forecast configuration implemented provides 14 independent forecasts every day verifying on days 1–10. In this paper we briefly review existing methods for creating perturbations for ensemble forecasting. We point out that a regular analysis cycle is a "breeding ground" for fast-growing modes. Based on this observation, we devise a simple and inexpensive method to generate growing modes of the atmosphere.

The new method, "breeding of growing modes," or BGM, consists of one additional, perturbed short-range forecast, introduced on top of the regular analysis in an analysis cycle. The difference UTC, by an ensemble of four 12-day forecasts, plus an extension to 12 days of the aviation 3-day forecast run at 1200 UTC (Tracton and Kalnay 1993). The operational configuration implemented at that time is such that there are 14 forecasts, originating from analyses within the most recent 48 hours, that verify over the same 10-day period. It replaces the previous configuration, where only one operational forecast and one experimental forecast were available for the 6–10-day forecast range. In order not to increase the total use of the CRAY YMP supercomputer, which is already saturated, a compromise had to be found, where the

BAMS 1993



Q. J. R. Meteorol. Soc. (1996), 122, pp. 73-119

#### The ECMWF Ensemble Prediction System: Methodology and validation

By F. MOLTENI, R. BUIZZA, T. N. PALMER\* and T. PETROLIAGIS

European Centre for Medium-Range Weather Forecasts, UK

(Received 1 August 1994; revised 24 May 1995)

#### SUMMARY

The European Centre for Medium-Range Weather Forecasts (ECMWF) Ensemble Prediction System (EPS) is described. In addition to an unperturbed (control) forecast, each ensemble comprises 32 10-day forecasts starting from initial conditions in which dynamically defined perturbations have been added to the operational analysis. The perturbations are constructed from singular vectors of a time-evolution operator linearized around the short-range-forecast trajectory. These singular vectors approximately determine the most unstable phase-space directions in the early part of the forecast period, and are estimated using a forward and adjoint linear version of the ECMWF numerical weather-prediction model. An appropriate norm is chosen, and relationships between the structures of these singular vectors at initial time and patterns showing the sensitivity of short-range forecast error to changes in the analysis are discussed. A methodology to perform a phase-space rotation of the singular vectors is described, which generates hemispheric-wide perturbations and renormalizes them according to analysis-error estimates from the data-assimilation system.

## singular vectors



- Purpose
  - evolve probability density function
  - identify flow-dependent predictability
  - determine possible different flow evolution
  - essentially all methods are of MC type
  - possibly account for model error
- Initial Perturbations
  - critical to efficiently reflect analysis uncertainty P^a
  - in view of high short-term sensitive dependence
- Analysis error covariance P^a
  - known incompletely and high-dimensional
  - efficiency in reflecting known P^a features
  - perturbations representing P^a



- Basic requirement
  - the initial perturbations reflect the covariance structure contained in P<sup>a</sup>
  - then, the model M will map these perturbations into realizations consistent with P<sup>f</sup>
- Difficulties
  - limited number of perturbations affordable
  - limited knowledge about structure of P^a

**Evolving a probability density function (pdf)** 

• Initial pdf described by (multivariate normal):

$$\mathbf{x}_0 \sim \mathcal{N}(\boldsymbol{\mu}_0, \mathsf{P}^\mathsf{a}) \tag{1}$$

• Evolved pdf is, when state evolves according to linear model M:

$$\mathbf{x}_t = \mathsf{M}\mathbf{x}_0 \tag{2}$$

• still multivariate normal:

$$\mathbf{x}_t \sim \mathcal{N}(\mathsf{M}\boldsymbol{\mu}_0,\mathsf{M}\mathsf{P}^\mathsf{a}\mathsf{M}^\mathrm{T})$$
 (3)

• with the forecast error covariance matrix:

$$\mathsf{P}^{\mathsf{f}} \equiv \mathsf{M}\mathsf{P}^{\mathsf{a}}\mathsf{M}^{\mathrm{T}} \tag{4}$$

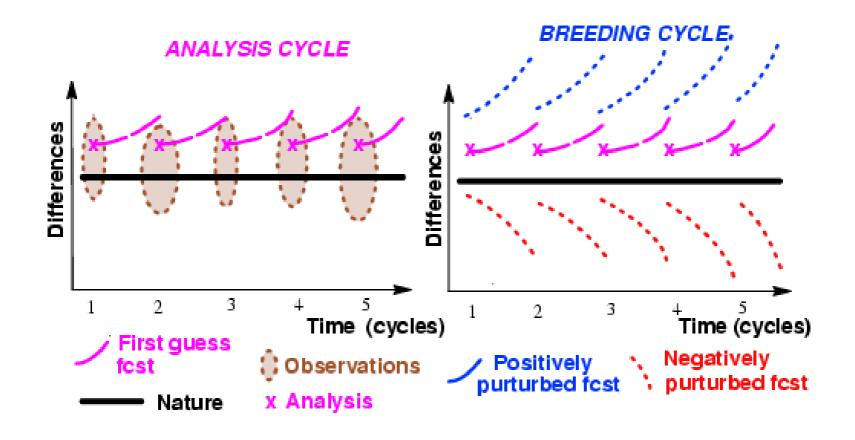
## Methods based on ...



- Singular Vectors (SVs) ECMWF (Palmer, Buizza, Barkmeijer)
  - total energy (TE) or analysis error covariance (AEC)
    - sample future dynamical instabilities given analysis uncertainty
- Breeding NCEP (Kalnay, Toth)
  - regional rescaling
    - simulate analysis cycle, growth over past assimilation interval
  - ensemble transform (ET)/breeding
- Ensemble Kalman Filter MSC (Houtekamer, Evensen, Hamill)
  - perturbed observations
    - parallel sets of data assimilation
  - ETKF (Bishop)
    - find T such that P^a=(I-KH)P^f is solved, where P^f is from evolved ensemble, P^a from transformed evolved ensemble and consistent with (new) observations
  - ExKF (Anderson, Hamill)
    - reforcasting and calibration

**Breeding** 



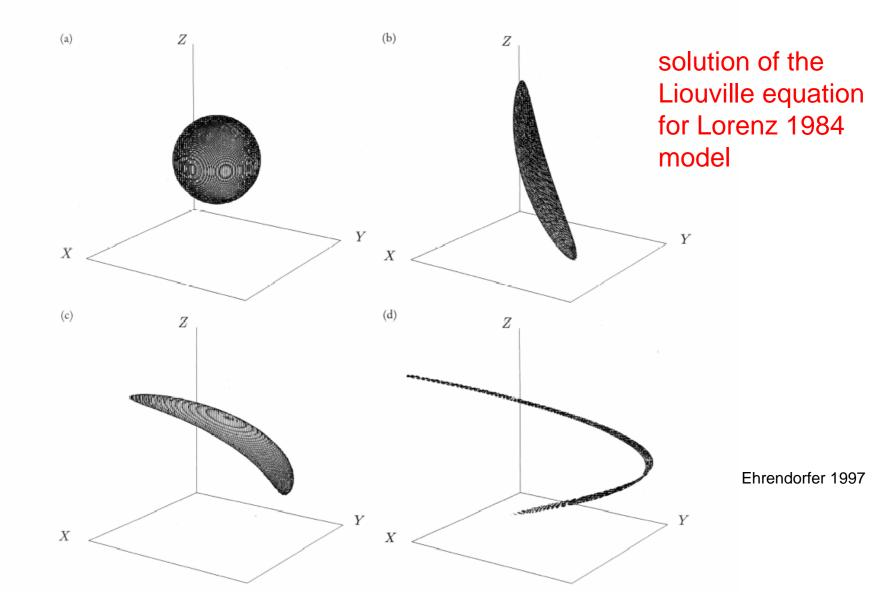


Toth and Kalnay 1997

R. Buizza

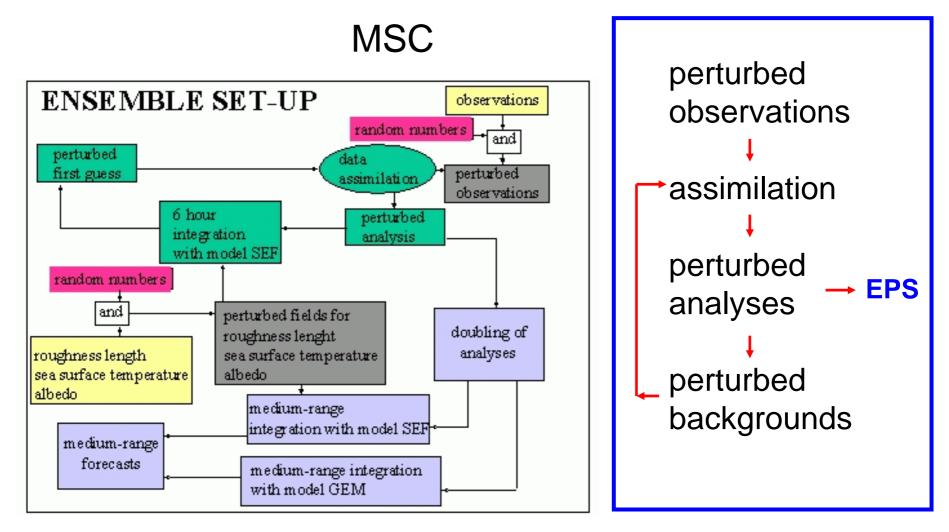
## **Singular Vectors**





## **Ensemble Kalman filtering**





Singular Vectors (SVs)

*Definition*  $\rightarrow$  Maximize:

$$J(\mathbf{x}) = \left(\mathsf{CM}_{\Xi,t}\mathbf{x}\right)^{\mathrm{T}}\left(\mathsf{CM}_{\Xi,t}\mathbf{x}\right) \quad \text{s.t.} \quad \left(\mathsf{A}\mathbf{x}\right)^{\mathrm{T}}\left(\mathsf{A}\mathbf{x}\right) = 1 \tag{5}$$

Solution x is called **first singular vector**, obtainable from eigenproblem:

$$\mathsf{M}_{\Xi,t}^{\mathrm{T}}\mathsf{C}^{\mathrm{T}}\mathsf{C}\mathsf{M}_{\Xi,t}\mathbf{y} = \lambda\mathsf{A}^{\mathrm{T}}\mathsf{A}\mathbf{y} \qquad \text{s.t.} \qquad \mathbf{y}^{\mathrm{T}}\mathsf{A}^{\mathrm{T}}\mathsf{A}\mathbf{y} = 1 \tag{6}$$

*Property*  $\rightarrow$  Note that:

$$J(\mathbf{x} = \mathbf{y}_k) = \lambda_k \tag{7}$$

*Computation*  $\rightarrow$  Through a change of variable according to:

$$\mathbf{z} \equiv \mathbf{A}\mathbf{y} \quad \Leftrightarrow \quad \mathbf{y} \equiv \mathbf{A}^{-1}\mathbf{z}$$
 (8)

(6) may completely equivalently be rewritten in the form:

$$\left(\mathsf{CM}_{\Xi,t}\mathsf{A}^{-1}\right)^{\mathrm{T}}\left(\mathsf{CM}_{\Xi,t}\mathsf{A}^{-1}\right)\mathbf{z} = \lambda \mathbf{z} \quad \text{s.t.} \quad \mathbf{z}^{\mathrm{T}}\mathbf{z} = 1$$
 (9)

The vectors  $\mathbf{z}_k$  are the *right singular vectors* of the matrix  $CM_{\Xi,t}A^{-1}$  with associated *singular values*  $\sigma_k \equiv \sqrt{\lambda_k}$  (see, e.g., Golub and Van Loan 1989).

18

 $C^{T}C > 0$  and  $A^{T}A > 0$ 



 $A^{\mathrm{T}}A \equiv (\mathsf{P}^{\mathsf{a}})^{-1}$ 

Hessian SVs (HSVs) / Analysis Error Covariance SVs (AECSVs)

The HSVs  $Z_0$  solving the eigenvector problem:

 $M^{T}C^{T}CMZ_{0} = (P^{a})^{-1}Z_{0}\Lambda \qquad s.t. \quad Z_{0}^{T}(P^{a})^{-1}Z_{0} = I$ (10)

are, when time-evolved, eigenvectors of P<sup>f</sup>, because:

$$\left(\underbrace{\mathsf{C}}_{\overset{\mathsf{M}}{\underbrace{\mathsf{P}}^{\mathsf{a}}}}_{\overset{\mathsf{P}^{\mathsf{f}}}{\underbrace{\mathsf{P}}^{\mathsf{f}}}} \underbrace{\mathsf{C}}_{\overset{\mathsf{T}}{\underbrace{\mathsf{C}}}}_{\overset{\mathsf{M}}{\underbrace{\mathsf{Z}}_{\mathsf{t}}}} = \left(\mathsf{C}\mathsf{M}\mathsf{P}^{\mathsf{a}}\right)^{-1}\mathsf{Z}_{\mathsf{0}}\mathsf{\Lambda} \qquad \rightarrow \qquad \left[ \begin{array}{c} \left(\mathsf{C}\mathsf{P}^{\mathsf{f}}\mathsf{C}^{\mathrm{T}}\right)\mathsf{Z}_{\mathsf{t}} = \mathsf{Z}_{\mathsf{t}}\mathsf{\Lambda} \\ \overset{\mathsf{I}}{\underbrace{\mathsf{I}}} \end{aligned}\right]$$
(11)

The evolved HSVs  $Z_t$  are the eigenvectors of  $CP^fC^T$  – which is the forecast error covariance in the "final–time norm" C. Note the final–time orthogonality relationship:

$$Z_{t}^{T}Z_{t} = \left(\mathsf{CM}Z_{0}\right)^{T}\left(\mathsf{CM}Z_{0}\right) = Z_{0}^{T}\underbrace{\mathsf{M}^{T}\mathsf{C}^{T}\mathsf{C}\mathsf{M}Z_{0}}_{\mathsf{O}} = \overbrace{Z_{0}^{T}(\mathsf{P}^{\mathsf{a}})^{-1}\mathsf{Z}_{0}}^{\mathsf{T}}\mathsf{A} = \mathsf{A}$$
(12)

## **SVs – Properties ECMWF**

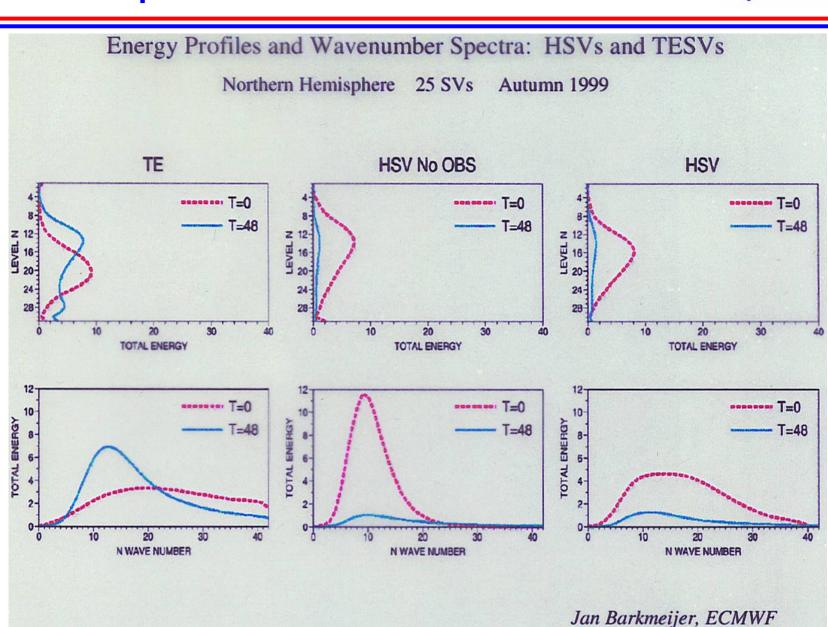


figure from R. Errico (GMAO)

## **SVs – Properties NRL/NAVDAS**

1176



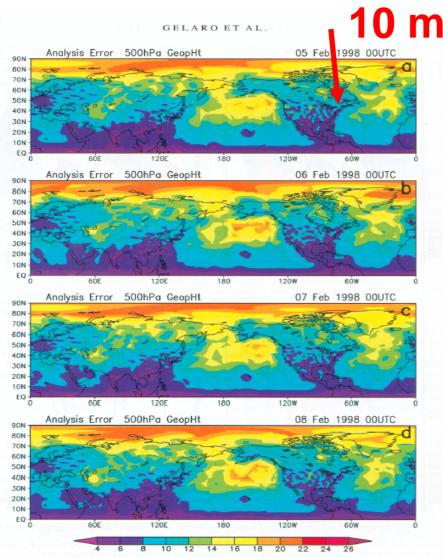


FIG. 2. Square root of expected value of analysis error variance in terms of 500-hPa geopotential height for 0000 UTC 5–8 Feb 1998, (a)–(d), respectively. The contour interval is 2 m.

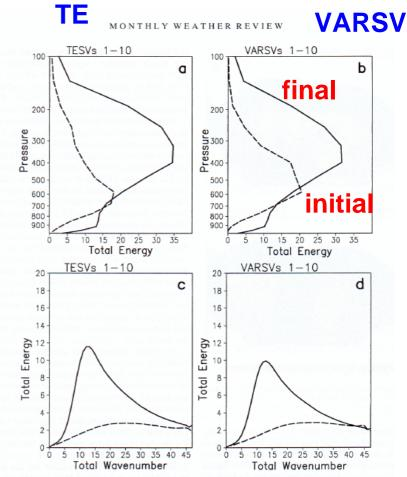


FIG. 7. Mean (a),(b) vertical energy profiles and (c),(d) total wavenumber spectra for the 10 leading (a),(c) TESVs and (b),(d) VARSVs for the period 31 Jan–20 Feb 1998. Dashed (solid) curves correspond to SVs at initial (final) time. For display purposes, the values at initial time have been multiplied by 100.

Gelaro et al. 2002, MWR



#### The SV–Decomposition of P<sup>a</sup>

• Because the initial-time SVs satisfy (10), it is true that P<sup>a</sup> can be written as:

$$\mathsf{P}^{\mathsf{a}} = \mathsf{Z}_{\mathsf{0}}\mathsf{Z}_{\mathsf{0}}^{\mathrm{T}} \tag{13}$$

This is a special square–root for  $P^a$  (different from eigendecomposition and also not lower–triangular)  $\rightarrow$  the **SV–decomposition of**  $P^a$ 

• Under linear dynamics this SV-decomposition becomes the eigendecomposition of the forecast error covariance matrix, because (14) is the same as (11) together with (12):

$$\left(\mathsf{CM}\right)\mathsf{P}^{\mathsf{a}}\left(\mathsf{CM}\right)^{\mathrm{T}} = \left(\mathsf{CM}\right)\mathsf{Z}_{\mathsf{0}}\mathsf{Z}_{\mathsf{0}}^{\mathrm{T}}\left(\mathsf{CM}\right)^{\mathrm{T}} \longrightarrow \qquad \mathsf{CP}^{\mathsf{f}}\mathsf{C}^{\mathrm{T}} = \mathsf{Z}_{\mathsf{t}}\mathsf{Z}_{\mathsf{t}}^{\mathrm{T}} \tag{14}$$

- non-eigendecomposition  $\rightarrow$  eigendecomposition (non-modality)
- ECMWF: use of SV–decomposition in EPS
- "... *k time–evolved HSVs are the leading k eigenvectors of forecast error covariance* ..." Ehrendorfer and Tribbia (1997)



#### Multinormal Sampling Based on SV-Decomposition of P<sup>a</sup>

• Transforming random variables

$$\mathbf{q} \sim \mathcal{N}(0, \mathsf{I}) \qquad \Rightarrow \qquad \mathbf{x} = \mathbf{x}_0^c + \mathsf{V}^{1/2} \mathbf{q} \qquad \rightarrow \qquad \mathbf{x} \sim \mathcal{N}(\mathbf{x}_0^c, \mathsf{V})$$
(15)

Use SV-decomposition of P<sup>a</sup> (possibly truncated to N SVs) in (13) – to describe square-root of P<sup>a</sup> – in process of generating initial-time perturbed states x:

$$(\mathsf{P}^{\mathsf{a}})^{1/2} = \mathsf{Z}_{\mathsf{0}} \quad \rightarrow \quad \left(\mathsf{P}^{\mathsf{a}(N)}\right)^{1/2} = \mathsf{Z}_{\mathsf{0}}^{(N)} \quad \rightarrow \quad \mathsf{P}^{\mathsf{a}(N)} = \left(\mathsf{Z}_{\mathsf{0}}^{(N)}\right) \left(\mathsf{Z}_{\mathsf{0}}^{(N)}\right)^{\mathrm{T}} \quad (16)$$

$$\mathbf{x}_i = \mathbf{x}_0^c + \mathsf{Z}_0^{(N)} \mathbf{q}_i \qquad i = 1, 2, ..., M \quad \Rightarrow$$

$$\mathbf{x} \sim \mathcal{N}\left(\mathbf{x}_0^c, (\mathsf{P}^\mathsf{a})^{(N)}\right) \tag{17}$$

- Generating perturbations consistent with  $P^a$  knowledge based on N SVs
- Assumes normally distributed analysis errors
- Taking SV properties into nonlinear regime
- Strong similarity to operational *rotation* at ECMWF
- free parameters: N and M

Ehrendorfer and Beck (2003)



#### • Breeding

- National Centers for Environmental Prediction (NCEP) OP
- Climate Diagnostics Center (CDC)-NCEP/National Oceanic and Atmospheric Administration (NOAA)
- National Centre for Medium Range Weather Forecasting (NCMRWF)
- Fleet Numerical Meteorological & Oceanographic Center (FNMOC) OP
- China CMA, Brazil CPTEC, Japan JMA, Korea KMA 4 x OP
- Singular Vectors
  - European Centre for Medium-Range Weather Forecasts (ECMWF) OP
  - Bureau of Meteorology Research Centre (BMRC) OP
- Ensemble Kalman Filter
  - Meteorological Service of Canada (MSC) OP
  - United Kingdom Meteorological Office (UKMO)



- 24 hr cycling
- Rescaling dependent on geographically and seasonally estimated analysis uncertainty
- Configuration
  - 2 control forecasts
  - 5 pairs of perturbed forecasts up to 16 days
  - 4 times per day
- Resolution
  - High-resolution control T254L64 up to 3.5 days
  - Control truncated to T170L42 up to 7.5 days, then T126L28
  - Perturbed integrations T126L28 up to 7.5 days, then T62L28
- Recent work
  - 6hr breeding cycle with ETKF
  - to generate initial perturbations using NCEP real-time observations
  - Wang and Bishop 2003, JAS
- Work in progress
  - Testing ensemble transform method
  - for generating initial perturbations using information on analysis error variance from 3DVAR
  - Increase ensemble size from 10 to 80
  - 80 orthogonal perturbations



Based on bred vectors / reforecast data set


- 24 hour cycling
- Rescaling dependent on geographically and seasonally estimated analysis uncertainty
- Toth and Kalnay 1997, MWR
- Configuration / reforecast data set
  - 7 pairs of perturbed forecasts plus control from NCEP/NCAR reanalysis, 15 members
  - 00 UTC, 15 days projection
  - Forecasts from 1979 to present (consistent fixed version of model)
- Resolution and model
  - T62L28 NCEP MRF model (recently renamed GFS)
  - Forecast archive truncated at T36, variables: u, v, T, Z, ...
- Work in progress
  - Testing efficacy of reforecasts from ERA-40 initial condition
  - Next generation reforecast with higher-resolution updated NCEP GFS
- Comments
  - 23 year data base of retrospective forecasts
  - Hamill et al. 2004, MWR
  - Data base used to calibrate EPS over training sample
  - Use of MOS technique



- Based on breeding of growing modes
  - 24 hour cycling
  - Geographically and seasonally dependent rescaling based on estimated analysis uncertainty
- 2 control forecasts
  - At T80 and T170
  - 4 pairs of perturbed forecasts at T80
  - At 00 UTC for 168 hours
- Tentatively operational by 1 April 2005
  - Need to improve control forecast

## **Initial Perturbations at FNMOC**

- Based on Bred modes
  - 18 members
  - 8 plus, 8 minus: T119L30
  - current and 12-h lagged high-resolution forecasts T239L30 truncated to T119L30 after 6 days
- Perturbed integrations
  - NOGAPS (Navy Operational Global Atmospheric Prediction System)
  - Run daily at 00 UTC out to 10 days
- Work in Progress
  - Twice daily
  - Initial perturbations that sample analysis error variance as estimated by NAVDAS (NRL Atmospheric Variational Data Assimilation System)
  - Initial perturbations based on Ensemble Transform being tested
  - Model error
  - Perturbations in the tropics



## **Initial Perturbations at ECMWF**



Based on SVs

- T42L40 (simplified physics)
- use of evolved SVs
- 48 h OTI SVs
- Perturbed initial conditions
  - Up to 8 target areas (including tropical SVs)
  - Gaussian sampling to combine SVs (25 E-Tropics, 10 T)
  - Scaling based on 4DVAR analysis error
  - Perturbed integrations TL255L40
  - 50+1 members
- Work in progress
  - Moist SVs
  - TL95L60 SVs
  - Shorter OTI (24 h)
  - Hessian initial norm
  - Use of Ensemble Data Assimilation (EDA)
- Details
  - Molteni et al. 1996, QJ
  - Bourke et al. 2004, MWR: ECMWF, BMRC
  - Buizza et al. 2005, MWR: ECMWF, MSC, NCEP

## **Initial Perturbations at BMRC**

- Based on SVs
  - Initial-time 48h SVs
  - evolved SVs not used
  - T42L19 (simplified physics)
  - Localization: excluding tropics 20S to 20N
- Perturbed initial conditions
  - $f_j = f_0 + a_{j,k}$  SV\_k with f\_0 the TL119L19 analysis
  - Resolution TL119L19 (operational is TL239L29)
  - 32+1 members
  - Rotation of SVs
  - perturbations in both hemispheres
  - Scaling: spread at D+2 similar to error of control at D+2
- Regional EPS
  - Randomly perturbed observations, stochastic physics
  - Tropical cyclone bogus data are perturbed if TC present
- Planned work
  - Increase in resolution TL159L29
  - 50 members
  - Investigate occasional appearance of spurious SVs
- Details
  - Bourke et al. 2004, MWR



Based on ensemble of assimilation cycles
NCEP, CDC, NCMRWF, FNMOC, ECMWF, BMRC, MSC, UKMO



- Random perturbations to model error fields and observations
- Ensemble Kalman Filter
  - With 96 members, reduced to 16 members
  - Multimodel ensemble: 8 versions SEF, 8 versions GEM
- Configuration
  - 16 members plus unperturbed control forecast, 00 UTC, 10 days
  - 8 members TL149 spectral model (SEF)
  - 8 members 1.2 deg finite element model (GEM)
  - Vertical resolution: 28 levels GEM, 23 or 41 levels SEF
- Recent work
  - EnKF with improved accuracy of ensemble mean
  - Short-range high-resolution SV-based ensemble (OTI 48 h, 20 members, 35 km resolution)
  - Bayesian model averaging, Extreme forecast index
- Future
  - 15 days projection, twice daily 00 and 12 UTC

Based on ETKF

- ETKF
- rescaling of evolved perturbations while observing P^a=(I-KH)P^f
- an ensemble data assimilation method
- Model perturbations
  - RP (random parameter) scheme
  - Perturbing a selection of tunable parameters
  - SCV (stochastic convective vorticity) scheme
  - Based on conceptual dynamical model of mesoscale convective systems
- Present configuration
  - Global ensemble forecast (not operational)
- Future
  - Limited-area ensemble covering North-Atlantic and Europe
  - Initial perturbation from global ensemble
  - Localization within the ETKF
  - Stochastic kinetic-energy backscatter



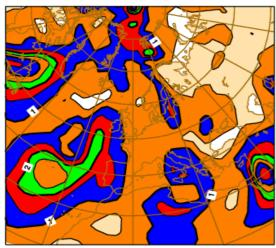
#### • Yes

- high short-term sensitivity of model to initial condition
- at least for short-term results
- most perturbations will (eventually) grow (in global model) due to presence of instability
  - thus not necessarily a sign of reflecting analysis error
- final pdf is direct result of initial-pdf formulation
- sample size is of secondary importance in comparison to reflecting P^a well

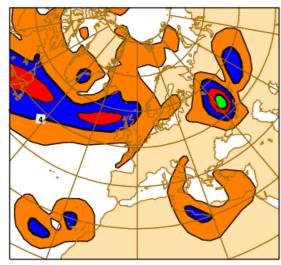
#### Z500 Europe STD T0 and D+2 for NCEP BMRC ECMWF



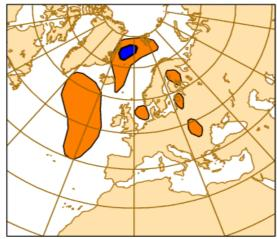
#### Z500 - 00UTC 15 Jan 2005 t0 NCEP 11m STD (ci=0.5dam)



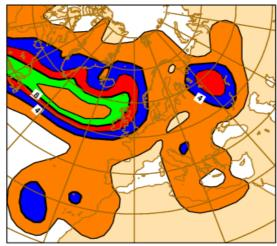
Z500 - 00UTC 15 Jan 2005 +48h NCEP 11m STD (ci=2dam)



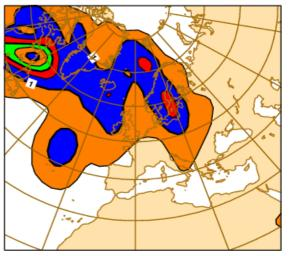
#### Z500 - 00UTC 15 Jan 2005 t0 BMRC 33m STD (ci=0.5dam)



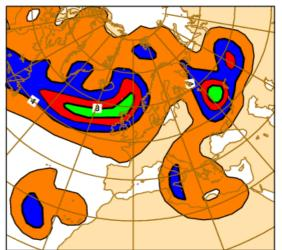
Z500 - 00UTC 15 Jan 2005 +48h BMRC 33m STD (ci=2dam)



#### Z500 - 00UTC 15 Jan 2005 t0 ECMWF 51m STD (ci=0.5dam)

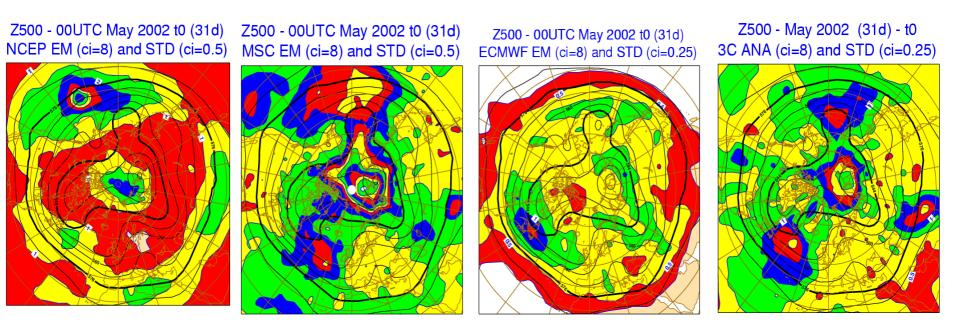


Z500 - 00UTC 15 Jan 2005 +48h ECMWF 51m STD (ci=2dam)



## Z500 May 2002 EM+STD T0 for NCEP, MSC, ECMWF, Analysis



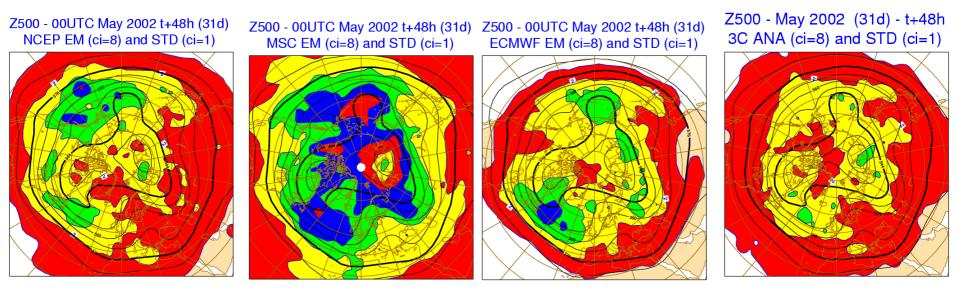


\* NCEP and MSC ~ twice as large as ANA STD

- \* ECMWF has amplitude similar to ANA STD
- \* Differences in location



# Z500 May 2002 EM+STD D+2 for NCEP, MSC, ECMWF, Analysis



\* MSC has largest amplitude over NH
\* ECMWF has smallest amplitude over tropics



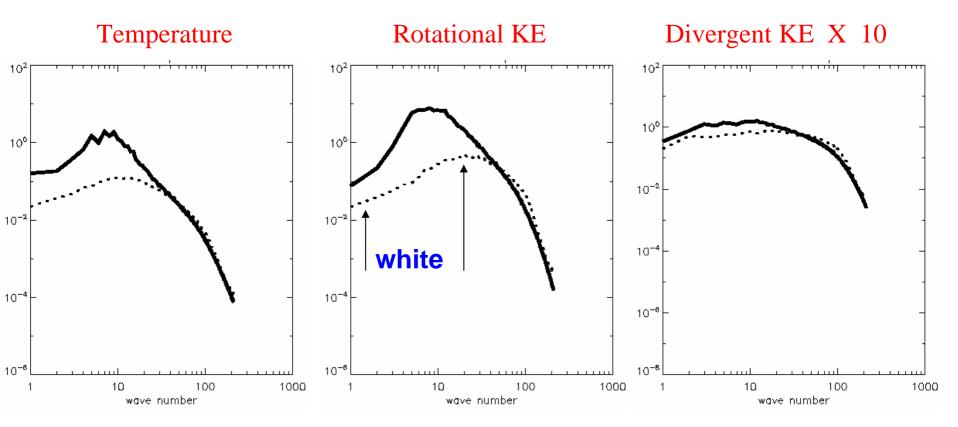
- Thought experiment
  - if P^a were easily and fully available how would we generate perturbations?
- Is it important to mimic analysis error?
  - Only the growing part?
  - A question of time scale?
- Are ensemble requirements different for
  - Generating 6-hour versus 3-day backgrounds?
- How do initial perturbations matter?
  - Does calibration offset initial perturbation deficiences and/or effects of ensemble sizes?
- Can/should we assess initial perturbations against analysis error?
  - What do we know about analysis error?
  - What are characteristics of analysis error in terms of scales, magnitude, balance, spectra?

Horizontal 2-D Spectra of Transient Fields at ~716 mb 122

Solid=Nature

Dotted = analysis error

#### **NCEP-OSSEs**



Ron Errico, GMAO



#### • SVs versus Bred Modes

- The leading SVs explain very little of LVs
- The leading SVs explain almost all growth
- Gelaro/Reynolds/Errico QJ 2002

#### • ExKF techniques

- Why is there a need for inflation? Why is the needed inflation factor small?
- Which impact has the need for localization on balance issues?
- Why seem/are small ensembles sufficient?
- What are the implications of restriction to small subspaces?
- If ensembles are representative of forecast errors (why) can they also be made to be representative of analysis errors by transforming ensembles (as observations rotate spectra back to smaller scales thus whitening)?
- Is nonmodality important?

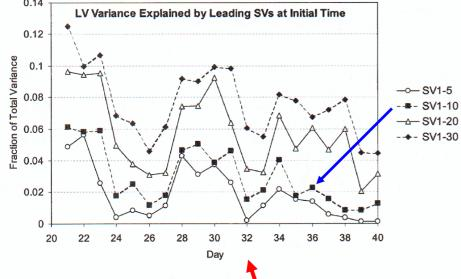


Figure 3. Fraction of variance of the leading Lyapunov vector (LV) explained by subsets of the initial-time, leading 24-hour singular vectors (SVs) on days 21–40. Results are shown for the leading 5 (SV1–5), 10 (SV1–10), 20 (SV1–20) and 30 (SV1–30) SVs. The incremental growth rate of the LV is shown above for comparison.

Gelaro et al. 2002, QJ

R. GELARO et al.

# the leading SVs \ describe very little of LV

# leading SVs describe almost all growth

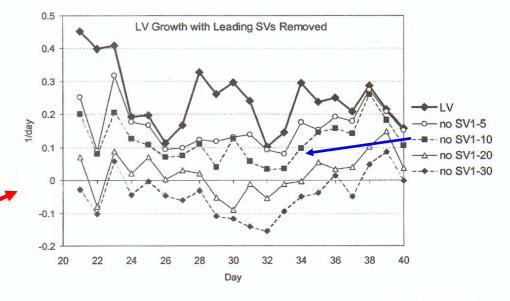


Figure 6. Incremental growth rates of the leading Lyapunov vector (LV) with various leading singular vector (SV) components of the perturbation removed. The 'filtered' incremental growth rates are based on Eq. (6). Results are shown corresponding to the removal of the leading 5 (no SV1–5), 10 (no SV1–10), 20 (no SV1–20) and 30 (no SV1–30) SV components from the LV (thin curves), and for the unfiltered LV (bold curve). Values less than zero indicate that the perturbation decays globally. See text for details.



- Availability of different initial perturbations
  - in standard format (truncation)
  - to assess quantitative properties
  - to check against analysis error characteristics
- Standard set of perturbations
  - to be made available for use in different models
  - or to be easily generated by standard methods (given P^a)
- Model versus initial state error
  - What is today's best estimate?
  - What was it ten years ago?
  - By which experiments can we refine the estimate?
- ?

# **Summary**



- Predictability
  - intrinsic error growth plus initial uncertainty
- Ensemble Prediction
  - flow-dependent uncertainty
- Generating Initial Perturbations
  - methods
    - Breeding, SVs, ensemble Kalman filter
  - analysis error and nonmodal finite-time growth of errors
- Use of Methods
  - NCEP, CDC, NCMRWF, FNMOC, ECMWF, BMRC, MSC, UKMO
- Assessment and Discussion of Methods
- Recommendations
  - availability/exchange of initial perturbations
  - assess initial-time perturbation properties
  - assume P^a given (simple setup)

# Thanks for contributions ...

- ... in particular to
  - Mozheng Wei
  - Tom Hamill
  - Ashwini Bora
  - Carolyn Reynolds
  - Roberto Buizza
  - Bill Bourke
  - Kamal Puri
  - Laurie Wilson
  - Neill Bowler
  - Ron Errico





- Anderson, J.L., 2001: An ensemble adjustment Kalman filter for data assimilation. Mon. Wea. Rev., 129, 2884-2903.
- Anderson, J.L., 2003: A local least squares framework for ensemble filtering. Mon. Wea. Rev., 131, 634-642.
- Barkmeijer, J., T. Iversen, and T.N. Palmer, 2003: Forcing singular vectors and other sensitive model structures. *Quart. J. Roy. Meteor.* Soc., **129**, 2401–2423.
- Bishop, C.H., B.J. Etherton, and S.J. Majumdar, 2001: Adaptive sampling with the Ensemble Transform Kalman Filter. Part I: Theoretical aspects. Mon. Wea. Rev., 129, 420–436.
- Bishop, C.H., C.A. Reynolds, and M.K. Tippett, 2003: Optimization of the fixed global observing network in a simple model. J. Atmos. Sci., 60, 1471–1489.
- Bishop, C.H., and Z. Toth, 1999: Ensemble transformation and adaptive observations. J. Atmos. Sci., 56, 1748–1765.
- Bourke, W., R. Buizza, and M. Naughton, 2004: Performance of the ECMWF and the BoM ensemble prediction sysytems in the southern hemisphere. *Mon. Wea. Rev.*, 132, 2338–2357.
- Burgers, G., P.J. van Leeuwen, and G. Evensen, 1998: Analysis scheme in the Ensemble Kalman Filter. Mon. Wea. Rev., 126, 1719-1724.
- Charney, J.G., R.G. Fleagle, H. Riehl, V.E. Lally, and D.Q. Wark, 1966: The feasibility of a global observation and analysis experiment. Bull. Amer. Meteorol. Soc., 47, 200–220.
- Daley, R., and R. Ménard, 1993: Spectral characteristics of Kalman filter systems for atmospheric data assimilation. Mon. Wea. Rev., 121, 1554–1565.
- Ehrendorfer, M., 1997: Predicting the uncertainty of numerical weather forecasts: a review. Meteorol. Z., N.F., 6, 147-183.
- Ehrendorfer, M., 2003: The Liouville Equation in Atmospheric Predictability. In: Proceedings ECMWF Seminar on Predictability of Weather and Climate, 9 – 13 September 2002, pp. 47–81.



- Ehrendorfer, M., and A. Beck, 2003: Singular vector-based multivariate normal sampling in ensemble prediction. ECMWF Tech. Memo. No. 416, 21 pp. [Available from ECMWF, Shinfield Park, Reading RG2 9AX, England].
- Ehrendorfer, M., and J.J. Tribbia, 1997: Optimal prediction of forecast error covariances through singular vectors. J. Atmos. Sci., 54, 286-313.
- Epstein, E.S., 1969: Stochastic dynamic prediction. Tellus, 21, 739-759.
- Errico, R.M., 2000a: Interpretations of the total energy and rotational energy norms applied to determination of singular vectors. Quart. J. Roy. Meteor. Soc., 126, 1581–1599.
- Errico, R.M., 2000b: The dynamical balance of leading singular vectors in a primitive-equation model. *Quart. J. Roy. Meteor. Soc.*, **126**, 1601–1618.
- Errico, R.M., 2003: The workshop on applications of adjoint models in dynamic meteorology. Bull. Amer. Meteorol. Soc., 84, 795–798.
- Errico, R.M., M. Ehrendorfer, and K. Raeder, 2001: The spectra of singular values in a regional model. Tellus, 53A, 317-332.
- Errico, R.M., and R. Langland, 1999: Notes on the appropriateness of "bred modes" for generating initial perturbations used in ensemble prediction. *Tellus*, 51A, 431–441.
- Errico, R.M., K. Raeder, and M. Ehrendorfer, 2004: Singular vectors for moisture-measuring norms. Quart. J. Roy. Meteor. Soc., 130, 963–987.
- Errico, R.M., and K.D. Raeder, 1999: An examination of the accuracy of the linearization of a mesoscale model with moist physics. *Quart. J. Roy. Meteor. Soc.*, **125**, 169–195.
- Evensen, G., 1994: Sequential data assimilation with a nonlinear quasi-geostrophic model using Monte-Carlo methods to forecast error statistics. J. Geophys. Res., 99(C5), 10143–10162.
- Farrell, B.F., and P.J. Ioannou, 1996a: Generalized stability theory. Part I: autonomous operators. J. Atmos. Sci., 53, 2025–2040.

Farrell, B.F., and P.J. Ioannou, 1996b: Generalized stability theory. Part II: nonautonomous operators. J. Atmos. Sci., 53, 2041–2053.



- Gauthier, P., P. Courtier, and P. Moll, 1993: Assimilation of simulated wind lidar data with a Kalman filter. *Mon. Wea. Rev.*, **121**, 1803–1820.
- Gelaro, R., R. Buizza, T.N. Palmer, and E. Klinker, 1998: Sensitivity analysis of forecast errors and the construction of optimal perturbations using singular vectors. J. Atmos. Sci., 55, 1012–1037.
- Gelaro, R., R.H. Langland, G.D. Rohaly, and T.E. Rosmond, 1999: An assessment of the singular-vector approach to targeted observing using the FASTEX dataset. *Quart. J. Roy. Meteor. Soc.*, 125, 3299–3327.
- Gelaro, R., C.A. Reynolds, and R.M. Errico, 2002: Transient and asymptotic perturbation growth in a simple model. Quart. J. Roy. Meteor. Soc., 128, 205–227.
- Gelaro, R., C.A. Reynolds, R.H. Langland, and G.D. Rohaly, 2000: A predictability study using geostationary satellite wind observations during NORPEX. Mon. Wea. Rev., 128, 3789–3807.
- Gelaro, R., T. Rosmond, and R. Daley, 2002: Singular vector calculations with an analysis error variance metric. *Mon. Wea. Rev.*, **130**, 1166–1186.
- Golub, G.H., and C.F. Van Loan, 1989: Matrix Computations. The Johns Hopkins University Press, 642 pp.
- Hamill, T.M., S.L. Mullen, C. Snyder, Z. Toth, and D.P. Baumhefner, 2000: Ensemble forecasting in the short to medium range: Report from a workshop. Bull. Amer. Meteorol. Soc., 81, 2653–2664.
- Hamill, T.M., and C. Snyder, 2002: Using improved background–error covariances from an ensemble Kalman filter for adaptive observations. *Mon. Wea. Rev.*, 130, 1552–1572.
- Hamill, T.M., C. Snyder, and R.E. Morss, 2000: A comparison of probabilistic forecasts from bred, singular-vector, and perturbed observation ensembles. *Mon. Wea. Rev.*, 128, 1835–1851.
- Hamill, T.M., C. Snyder, and R.E. Morss, 2002: Analysis–error statistics of a quasigeostrophic model using three-dimensional variational assimilation. Mon. Wea. Rev., 130, 2777–2790.
- Hamill, T.M., C. Snyder, and J.S. Whitaker, 2003: Ensemble forecasts and the properties of flow-dependent analysis-error covariance singular vectors. *Mon. Wea. Rev.*, 131, 1741–1758.



- Hamill, T.M., J.S. Whitaker, and C. Snyder, 2001: Distance–dependent filtering of background error covariance estimates in an ensemble Kalman filter. Mon. Wea. Rev., 129, 2776–2790.
- Hamill, T.M., J.S. Whitaker, and X. Wei, 2004: Ensemble reforecasting: Improving medium-range forecast skill using retrospective forecasts. Mon. Wea. Rev., 132, 1434–1447.
- Hoskins, B.J., I. Draghici, and H.C. Davies, 1978: A new look at the  $\omega$ -equation. Quart. J. Roy. Meteor. Soc., 104, 31–38.
- Houtekamer, P.L., and H.L. Mitchell, 1998: Data assimilation using an ensemble Kalman filter technique. Mon. Wea. Rev., 126, 796-811.
- Houtekamer, P.L., and H.L. Mitchell, 2001: A sequential ensemble Kalman filter for atmospheric data assimilation. Mon. Wea. Rev., 129, 123–137.
- Langland, R.H., M.A. Shapiro, and R. Gelaro, 2002: Initial condition sensitivity and error growth in forecasts of the 25 January 2000 East Coast snowstorm. Mon. Wea. Rev., 130, 957–974.
- Laprise, R., M.R. Varma, B. Denis, D. Caya, and I. Zawadzki, 2000: Predictability of a nested limited-area model. Mon. Wea. Rev., 128, 4149–4154.
- Leith, C.E., 1974: Theoretical skill of Monte Carlo forecasts. Mon. Wea. Rev., 102, 409-418.
- Lorenz, E.N., 1963: Deterministic nonperiodic flow. J. Atmos. Sci., 20, 130-141.
- Lorenz, E.N., 1965: A study of the predictability of a 28-variable atmospheric model. Tellus, 17, 321-333.
- Lorenz, E.N., 1969a: The predictability of a flow which possesses many scales of motion. Tellus, 21, 289–307.
- Lorenz, E.N., 1969b: Three approaches to atmospheric predictability. Bull. Amer. Meteorol. Soc., 50, 345–349.
- Lorenz, E.N., 1984: Irregularity: a fundamental property of the atmosphere. Tellus, 36A, 98–110.
- Lorenz, E.N., 1993: The Essence of Chaos. University of Washington Press, 227 pp.
- Majumdar, S.J., C.H. Bishop, R. Buizza, and R. Gelaro, 2002: A comparison of ensemble-transform Kalman-filter targeting guidance with ECMWF and NRL total-energy singular-vector guidance. *Quart. J. Roy. Meteor. Soc.*, 128, 2527–2549.



- Majumdar, S.J., C.H. Bishop, B.J. Etherton, and Z. Toth, 2002: Adaptive sampling with the Ensemble Transform Kalman Filter. Part II: Field program implementation. *Mon. Wea. Rev.*, 130, 1356–1369.
- Mardia, K.V., J.T. Kent, and J.M. Bibby, 1982: Multivariate Analysis. Academic Press, 521 pp.
- Mitchell, H.L., and P.L. Houtekamer, 2000: An adaptive ensemble Kalman filter. Mon. Wea. Rev., 128, 416-433.
- Mitchell, H.L., P.L. Houtekamer, and G. Pellerin, 2002: Ensemble size, balance, and model–error representation in an ensemble Kalman filter. Mon. Wea. Rev., 130, 2791–2808.
- Molteni, F., R. Buizza, T.N. Palmer, and T. Petroliagis, 1996: The ECMWF ensemble prediction system: Methodology and validation. Quart. J. Roy. Meteor. Soc., 122, 73–119.
- Molteni, F., and T.N. Palmer, 1992: Predictability and Finite–Time Instability of the Northern Winter Circulation. In: Proceedings ECMWF Workshop on New Developments in Predictability, 13 – 15 November 1991, pp. 101–142.
- Noble, B., and J.W. Daniel, 1988: Applied linear algebra. Prentice-Hall, 521 pp.
- Palmer, T., F. Molteni, R. Mureau, R. Buizza, P. Chapelet, and J. Tribbia, 1993: Ensemble Prediction. In: Proceedings ECMWF Seminar on Validation of Models over Europe, Vol. I, 7 – 11 September 1992, pp. 21–66.
- Palmer, T.N., C. Brankovic, F. Molteni, and R. Mureau, 1990: Predictability in the Medium Range and Beyond. In: Proceedings ECMWF Seminar on Ten years of medium-range weather forecasting, Vol. I, 4 – 8 September 1989, pp. 129–158.
- Palmer, T.N., R. Gelaro, J. Barkmeijer, and R. Buizza, 1998: Singular vectors, metrics, and adaptive observations. J. Atmos. Sci., 55, 633–653.
- Patil, D.J., B.R. Hunt, E. Kalnay, J.A. Yorke, and E. Ott, 2001: Local low dimensionality of atmospheric dynamics. *Physical Review Letters*, 86, 5878–5881.
- Rabier, F., E. Klinker, P. Courtier, and A. Hollingsworth, 1996: Sensitivity of forecast errors to initial conditions. Quart. J. Roy. Meteor. Soc., 122, 121–150.

Reynolds, C.A., and R.M. Errico, 1999: Convergence of Singular Vectors toward Lyapunov Vectors. Mon. Wea. Rev., 127, 2309-2323.



- Reynolds, C.A., R. Gelaro, and J.D. Doyle, 2001: Relationship between singular vectors and transient features in the background flow. *Quart. J. Roy. Meteor. Soc.*, 127, 1731–1760.
- Reynolds, C.A., and T.N. Palmer, 1998: Decaying singular vectors and their impact on analysis and forecast correction. J. Atmos. Sci., 55, 3005–3023.
- Schmid, P.J., and D.S. Henningson, 2001: Stability and Transition in Shear Flows, Volume 142 of Applied Mathematical Sciences. Springer, 556 pp.
- Simmons, A.J., and A. Hollingsworth, 2002: Some aspects of the improvement in skill in numerical weather prediction. Quart. J. Roy. Meteor. Soc., 128, 647–677.
- Thompson, P.D., 1957: Uncertainty of initial state as a factor in the predictability of large scale atmospheric flow patterns. *Tellus*, 9, 275–295.
- Tippett, M.K., J.L. Anderson, C.H. Bishop, T.M. Hamill, and J.S. Whitaker, 2003: Ensemble square root filters. Mon. Wea. Rev., 131, 1485–1490.
- Toth, Z., and E. Kalnay, 1993: Ensemble forecasting at NMC: The generation of perturbations. Bull. Amer. Meteorol. Soc., 74, 2317–2330.

Toth, Z., and E. Kalnay, 1997: Ensemble forecasting at NCEP and the breeding method. Mon. Wea. Rev., 125, 3297–3319.

- Tribbia, J.J., and D.P. Baumhefner, 2004: Scale interactions and atmospheric predictability: An updated perspective. Mon. Wea. Rev., 132, 703–713.
- van Leeuwen, P.J., 1999: Comment on "Data assimilation using an ensemble Kalman filter technique". Mon. Wea. Rev., 127, 1374-1377.
- Verlaan, M., and A.W. Heemink, 1997: Tidal flow forecasting using reduced rank square root filters. Stochastic Hydrology and Hydraulics, 11, 349–368.
- Verlaan, M., and A.W. Heemink, 2001: Nonlinearity in data assimilation applications: A practical method for analysis. *Mon. Wea. Rev.*, 129, 1578–1589.



- Wang, X., and C.H. Bishop, 2003: A comparison of breeding and ensemble transform Kalman filter ensemble forecast schemes. J. Atmos. Sci., 60, 1140–1158.
- Weiss, J.B., 2003: Predictability and chaos. In: Handbook of Weather, Climate, and Water Dynamics, Climate, Physical Meteorology, Weather Systems, and Measurements, T. D. Potter and B. R. Colman (Eds.), pp. 83–93. Wiley, 973 pp.
- Whitaker, J.S., and T.M. Hamill, 2002: Ensemble data assimilation without perturbed observations. Mon. Wea. Rev., 130, 1913–1924.

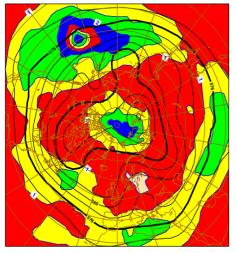
Zhang, F., C. Snyder, and R. Rotunno, 2003: Effects of moist convection on mesoscale predictability. J. Atmos. Sci., 60, 1173–1185.



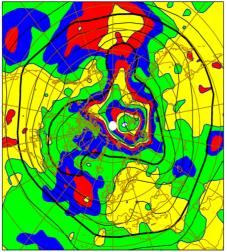
#### Z500 May 2002 EM+STD D+2 for NCEP, MSC, ECMWF, Analysis



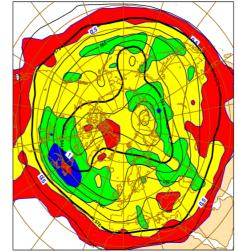
Z500 - 00UTC May 2002 t0 (31d) NCEP EM (ci=8) and STD (ci=0.5)



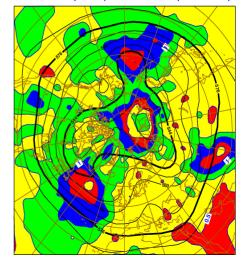
#### Z500 - 00UTC May 2002 t0 (31d) MSC EM (ci=8) and STD (ci=0.5)



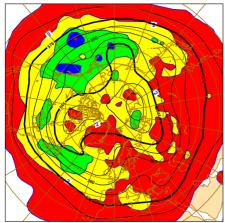
Z500 - 00UTC May 2002 t0 (31d) ECMWF EM (ci=8) and STD (ci=0.25)



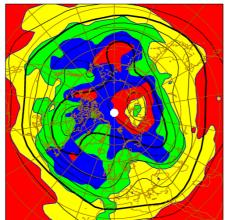
Z500 - May 2002 (31d) - t0 3C ANA (ci=8) and STD (ci=0.25)



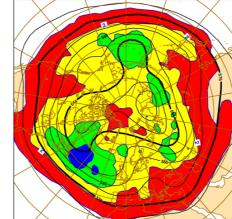
Z500 - 00UTC May 2002 t+48h (31d) NCEP EM (ci=8) and STD (ci=1)



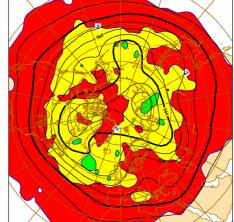
Z500 - 00UTC May 2002 t+48h (31d) MSC EM (ci=8) and STD (ci=1)



Z500 - 00UTC May 2002 t+48h (31d) ECMWF EM (ci=8) and STD (ci=1)



Z500 - May 2002 (31d) - t+48h 3C ANA (ci=8) and STD (ci=1)





- National Centers for Environmental Prediction (NCEP)
  - Breeding
- Climate Diagnostics Center (CDC)-NCEP/ National Oceanic and Atmospheric Administration (NOAA)
  - Breeding
- National Centre for Medium Range Weather Forecasting (NCMRWF)
  - Breeding
- Fleet Numerical Meteorological and Oceanographic Center (FNMOC)
  - Breeding
- European Centre for Medium-Range Weather Forecasts (ECMWF)
  - SVs
- Bureau of Meteorology Research Centre (BMRC)
  - SVs
- Meteorological Service of Canada (MSC)
  - Ensemble Kalman filter
- United Kingdom Meteorological Office (UKMO)
  - Ensemble transform Kalman filter

# **Bayes** Theorem

VOA

Data y and a priori estimate  $x^{b}$  for the state x to be estimated are available, both with their respective uncertainties (assuming normal distributions):

$$p_{\mathbf{y}|\mathbf{x}}(\mathbf{y}) \sim \mathcal{N}(\mathsf{H}\mathbf{x},\mathsf{R})$$
 (6.4)

$$p_{\mathbf{x}}(\mathbf{x}) \sim \mathcal{N}(\mathbf{x}^{\mathrm{b}}, \mathsf{B})$$
 (6.5)

B and R are assumed known. Using Bayes' Theorem the posterior pdf for the state given the data is obtained as:

$$p_{\mathbf{x}|\mathbf{y}}(\mathbf{x}) \propto p_{\mathbf{y}|\mathbf{x}}(\mathbf{y}) \ p_{\mathbf{x}}(\mathbf{x})$$
 (6.6)

$$p_{\mathbf{x}|\mathbf{y}}(\mathbf{x}) \propto \exp\left[-\frac{1}{2}\left((\mathbf{y} - \mathbf{H}\mathbf{x})^{\mathrm{T}}\mathbf{R}^{-1}(\mathbf{y} - \mathbf{H}\mathbf{x}) + (\mathbf{x} - \mathbf{x}^{\mathrm{b}})^{\mathrm{T}}\mathbf{B}^{-1}(\mathbf{x} - \mathbf{x}^{\mathrm{b}})\right)\right]$$
(6.7)



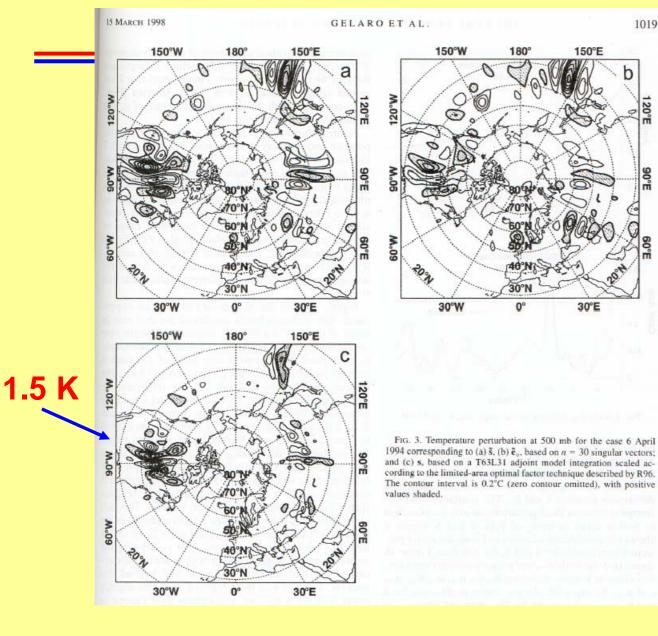
# Analysis Step

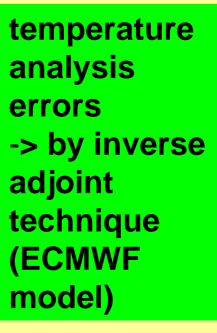
$$\mathbf{x}^{a}(t_{i}) = \mathbf{x}^{b}(t_{i}) + \mathsf{K}_{i}\left(\mathbf{y}_{i}^{o} - \mathsf{H}_{i}(\mathbf{x}^{b}(t_{i}))\right)$$

$$\mathbf{K}_{i} = \mathbf{P}^{f}(t_{i})\mathbf{H}_{i}^{\mathrm{T}}\left(\mathbf{H}_{i}\mathbf{P}^{f}(t_{i})\mathbf{H}_{i}^{\mathrm{T}} + \mathbf{R}_{i}\right)^{-1} = \mathbf{P}^{a}(t_{i})\mathbf{H}_{i}^{\mathrm{T}}\mathbf{R}_{i}^{-1}$$
$$\mathbf{P}^{a}(t_{i}) = \left(\mathbf{I} - \mathbf{K}_{i}\mathbf{H}_{i}\right)\mathbf{P}^{f}(t_{i}) = \left([\mathbf{P}^{f}(t_{i})]^{-1} + \mathbf{H}_{i}^{\mathrm{T}}\mathbf{R}_{i}^{-1}\mathbf{H}_{i}\right)^{-1}$$

## **Prediction Step**

$$\mathbf{x}^{b}(t_{i+1}) = \mathcal{M}_{i}(\mathbf{x}^{a}(t_{i})) \qquad \mathsf{P}^{f}(t_{i+1}) = \mathsf{M}_{i}\mathsf{P}^{a}(t_{i})\mathsf{M}_{i}^{\mathrm{T}} + \mathsf{Q}(t_{i+1})$$





#### Gelaro et al. 1998, JAS

1019

20°E

90°E

150°E

30°E

#### Hamill et al. 2003, MWR

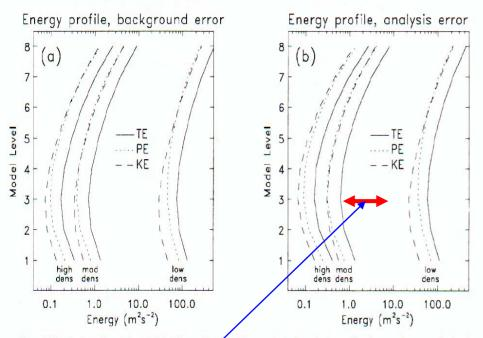


FIG. 6. Vertical profiles of total, kinetic, and potential energies of analysis and background errors, derived from an average over all case days and ensemble members. (a) Error in the background; (b) error in the analysis.

#### factor 10 between levels

#### Hamill et al. 2002, MWR

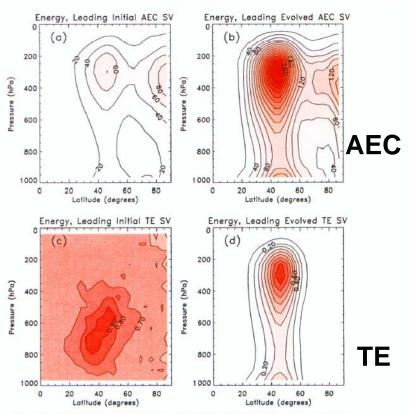


FiG. 9. Zonal-mean profile of energy of the leading AEC SV averaged over the 33 cases: (a) initial time and (b) 48-h evolved; units are  $m^2 s^{-2}$  (c), (d) As in (a), (b) but for 48-h evolved TE SV; amplitudes are nondimensional energy; (c) chosen to be normalized by the maximum initial-time amplitude and (d) by the maximum final-time amplitude.

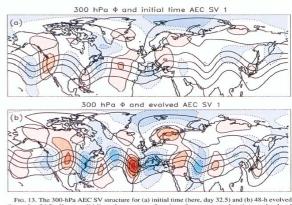


Fig. 13. The 300-IbPa AEC SV structure for (a) initial time (here, day 32.5) and (b) 48-h evolved (here, day 34.5). Heavy solid lines denote streamfunction of true state at that time, and colored lines denote the perturbation to streamfunction from the first singular vector. Contours of true streamfunction are every 2. × 10<sup>-7</sup> m<sup>2</sup> -<sup>1</sup>. Streamfunction perturbations are normalized by the largest perturbation from the forecast, with contours at [-0.9, -0.7, ..., 0.7, 0.9]. Red perturbations are positive, blue perturbations negative. Gelaro et al. **MWR 2000** 

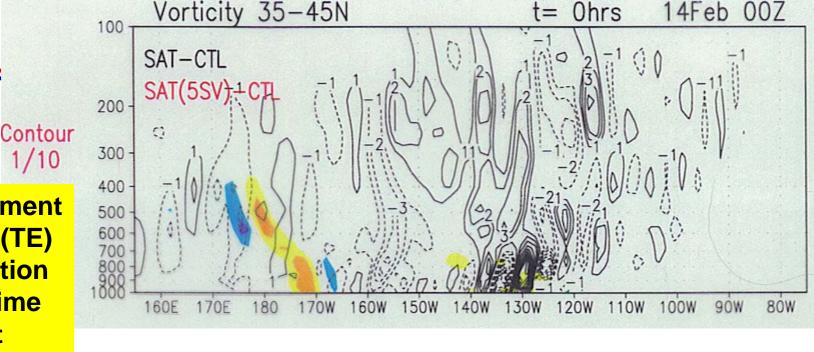
**5SV-increment** (TE) small fraction of initial-time increment

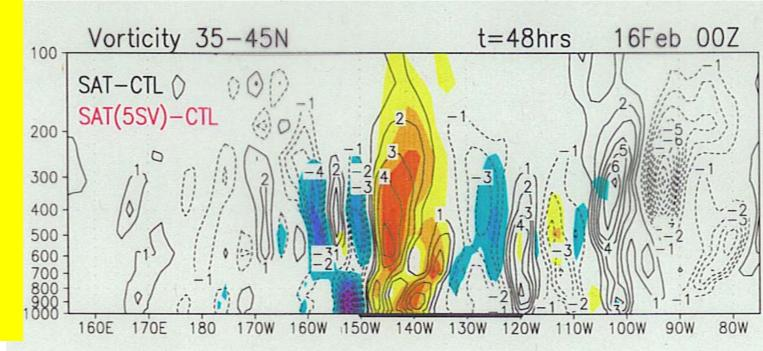
1/10

large fraction of forecast **improvement** 

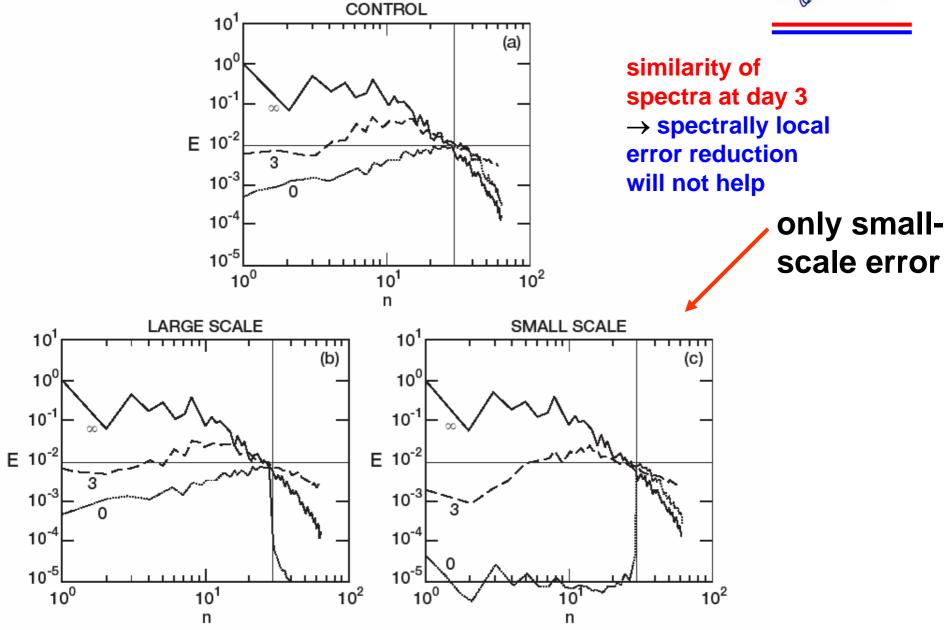
**located** in lower/middle troposphere

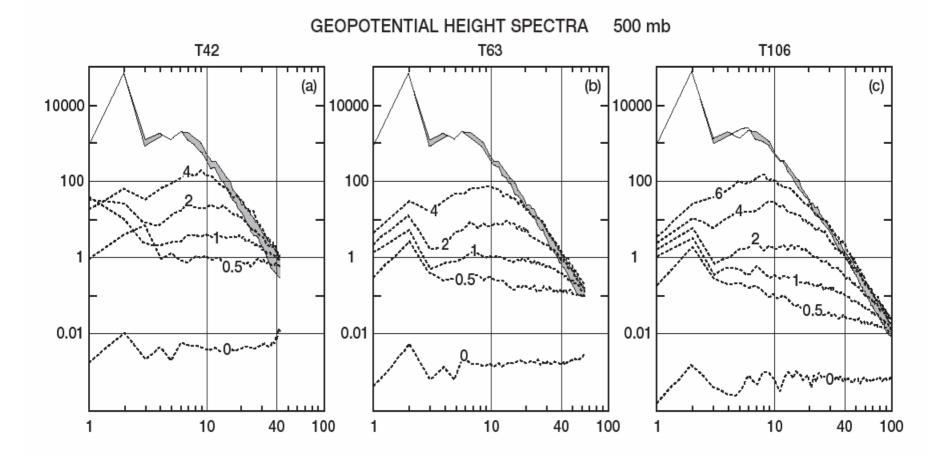
westward tilt





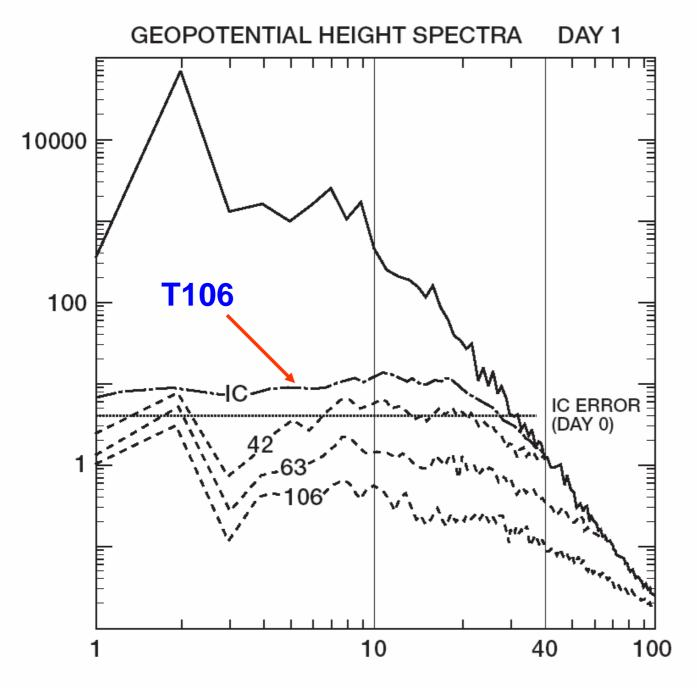






error growth to due resolution differences (against T170):

D+1 error T42 = 10 x D+1 error T63 = 10 x D+1 error T106





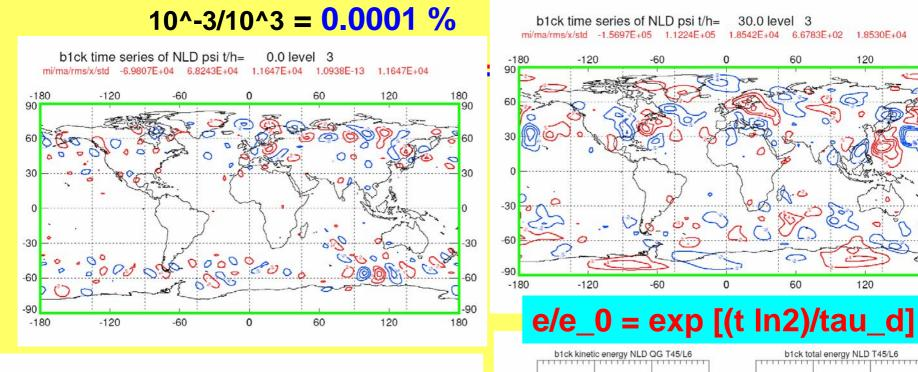
even at T42 the D+1 truncation error growth has not exceeded D+1 IC T106 growth

T106 truncation error growth is one order of magnitude smaller than D+1 T106 IC error growth

need IC/10 before going beyond T106

[ IC analysis error growth exponential ]

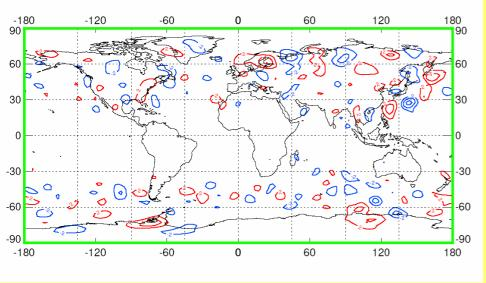
> Tribbia Baumhefner 2004



(g//L) / A

12

b1ck time series of NLD psi t/h= 15.0 level 3 mi/ma/rms/x/std -6.9236E+04 6.0766E+04 1.2446E+04 -1.0973E+02 1.2445E+04



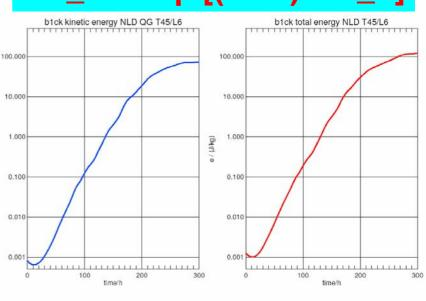


Figure 39: KE and TE for b1ck, NLD experiment 14 May 04.

**= 13 h** 2^13=8192

First Workshop of TIGGE, ECMWF, March 2005

180

90

60

30

-30

-60

-90

180

